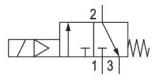
3/2-directional valve, electrically operated, Series NL6-SOV

0821300964

General series information Series NL6

The AVENTICS Series NL maintenance units are suitable for all areas: as individual components or as assembled maintenance units, for centralized or decentralized compressed air preparation, in compact or powerful versions, for use in high or low temperatures. This line offers a complete, customizable compressed air preparation technology. It includes an option to combine every component in the Series to achieve the desired function, making it possible to adjust the components precisely to the application requirements.





Technical data

Industry Activation Nominal flow Qn Compressed air connection Working pressure min. Working pressure max Operational voltage AC at 50 Hz Operational voltage AC at 60 Hz Sealing principle Pilot Connection type Parts Can be assembled into blocks Type Industrial Electrically 12500 l/min G 1 2.5 bar 10 bar 230 V 230 V Soft Seal Internal Pipe connection 3/2-directional valve Can be assembled into blocks Poppet valve



3/2-directional valve, electrically operated, Series NL6-SOV 0821300964

Min. ambient temperature	-10 °C
Max. ambient temperature	60 °C
Medium	Compressed air Neutral gases
Recommended pre-filtering	8 µm
Compressed air connection, exhaust	G 1/2
Nominal flow Qn 1 to 2	12500 l/min
Nominal flow Qn 2 to 3	3900 l/min
Holding power AC 50 Hz	8.5 VA
Switch-on power AC 50 Hz	11.8 VA
Duty cycle	100 %
Protection class with connection	IP65
Reverse polarity protection	Protected against polarity reversal
Electrical connection type 2	Plug
Electrical connection 2, thread size	ISO 6952, form B
Weight	1.49 kg

Material

Housing materialDie-cast aluminumSeal materialAcrylonitrile butadiene styreneMaterial front plateAcrylonitrile butadiene styrenePart No.0821300964

Technical information

The pressure dew point must be at least 15 $^\circ\text{C}$ under ambient and medium temperature and may not exceed 3 $^\circ\text{C}$.

Nominal flow Qn with secondary pressure p2 = 6 bar at $\Delta p = 1$ bar

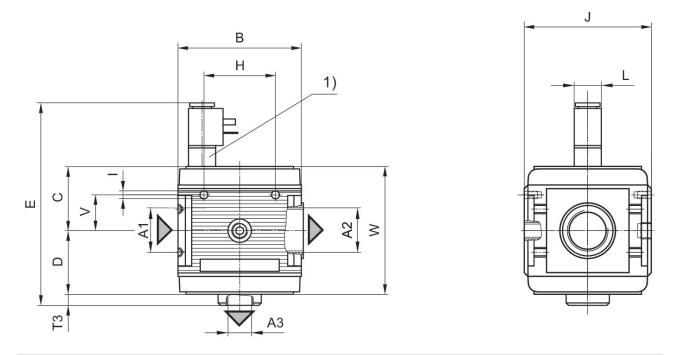
A change in the flow direction (from air supply on the left to air supply on the right) occurs by rotating installation by 180° about the vertical axis. Please see the operating instructions for further details.

The connections on the front and back are not connected to the main air flow. No pressure gauge may be connected here.



3/2-directional valve, electrically operated, Series NL6-SOV 0821300964

Dimensions



A1 = input A2 = output A3 = ventilation port 1) electrically operated

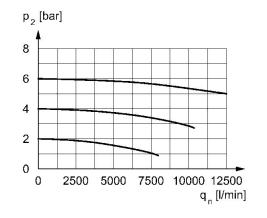
Dimensions in mm

Part No.	A1	A2	A3	В	С	D	E	Н	I
0821300973	G 3/4	G 3/4	G 1/2	100	52	51.5	164.5	58	M6
0821300966	G 1	G 1	G 1/2	100	52	51.5	164.5	58	M6
0821300972	G 3/4	G 3/4	G 1/2	100	52	51.5	164.5	58	M6
0821300971	G 3/4	G 3/4	G 1/2	100	52	51.5	164.5	58	M6
0821300965	G 1	G 1	G 1/2	100	52	51.5	164.5	58	M6
0821300964	G 1	G 1	G 1/2	100	52	51.5	164.5	58	M6
0821300990	G 3/4	G 3/4	G 1/2	100	52	51.5	164.5	58	M6
0821300991	G 1	G 1	G 1/2	100	52	51.5	164.5	58	M6

Part No.	J	L	T3	T5	V	W
0821300973	103	22	9.5	7	29	103.5
0821300966	103	22	9.5	7	29	103.5
0821300972	103	22	9.5	7	29	103.5
0821300971	103	22	9.5	7	29	103.5
0821300965	103	22	9.5	7	29	103.5
0821300964	103	22	9.5	7	29	103.5
0821300990	103	22	9.5	7	29	103.5
0821300991	103	22	9.5	7	29	103.5



Flow rate characteristic, p2 = 0,05 - 7 bar



p2 = Secondary pressure qn = Nominal flow

